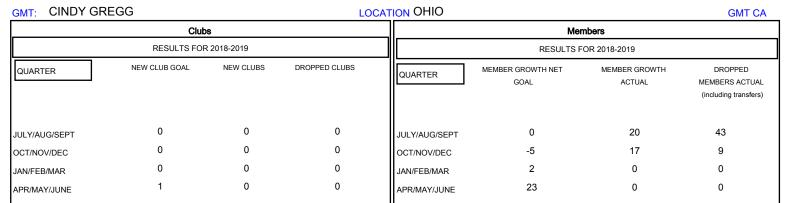
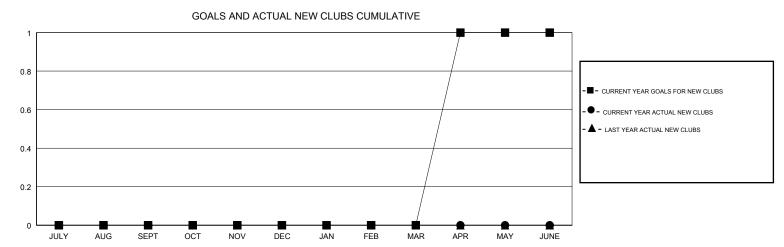


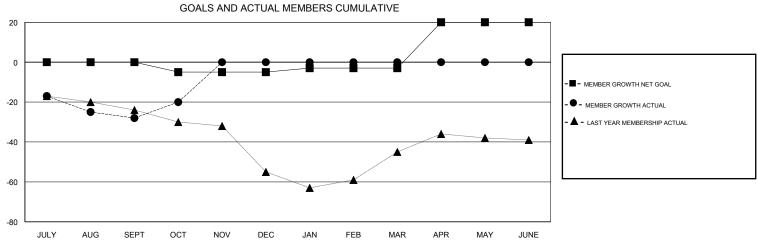
MONTHLY MEMBERSHIP PROGRESS REPORT

District 13 OH2

Results as of: 10/31/2018







DROPPED CLUBS: 0 DROPPED MEMBERS		17 CLUBS OF 54 ADDED 1 OR MORE NEW MEMBERS	GENDER DISTRIBUTION MALE 1,319 (73.40%) FEMALE 478 (26.60%) Women Percentage Fiscal Year Goal: 28%	
DECEASED	13	CLICK HERE FOR CUMULATIVE MEMBERSHIP DATA	TOTAL FAMILY UNIT MEMBERS	346
CLUB CANCELLED	0			475
OTHER	39		FAMILY MEMBERS PAYING HALF DUES	175
TOTAL	52			